







Our current Vortice Headquarters are located in Tribiano (Milan) since 1972.

Vortice has achieved European market leadership by dedicating its efforts to the production of products for ventilation, climate control, heating, air purification and air treatment, for domestic, commercial and industrial applications. Since 1954, Vortice is synonymous with quality and excellence and continues to make significant improvements by investing in continuous research to improve the efficiency and quality of its products.

VORTICE IN THE WORLD

ENGLAND



Founded in 1977, Vortice Limited is located at Burton on Trent in the East Midlands.

CHINA



Founded in 2012, Vortice Ventilation System is located in Chang-Zhou about 200 Km from Shanghai.

SOUTH AMERICA



Founded in 2012, Vortice Latam is in San Josè, Costarica.

INDEX



RESIDENTIAL VENTILATION



Page 10

VORTICE

VORT HRW 20 MONO RANGE

Decentralized heat recovery units

Decentralized ventilation system with heat recovery, high efficiency, suitable for recessed installation (nominal hole diameters 160 mm) in outside walls of thickness between 285 mm and 700 mm. Quiet, efficient, energy saving and antiallergic (thanks to built-in filers preventing the release of pollutants and allergens into the surrounding air), easy to install and maintain, the VORT HRW 20 MONO, represents the ideal alternative to traditional dual flow centralized ventilation systems.

- 3 models: VORT HRW 20 MONO with operating controls built into the appliance and VORT HRW 20 MONO RC with separate Remote Control unit and VORT HRW 20 MONO HCS.
- Expanded polypropylene (PPE) enclosure.
- Inner panel made of V0 self-extinguishing aesthetic plastic polymer (ABS), clad with heat-insulating material.
- EC brushless motor affording high performance and extremely low power consumption; mounting bracket with ball bearings.
- Accumulator heat exchanger made of ceramic material, high efficiency.
- 5 selectable speeds.
- 3 operating modes for both versions: ventilation with heat recovery; with stale air extraction only; with fresh air supply only.
- Moulded rubber outer grille, which can be mounted externally with masonry plugs, or inserted internally through the hole prepared in the wall with no need for external scaffolding.

- Separate insect mesh, positionable in the duct together with the external grille at the moment of installation.
- Stale internal air extracted around the perimeter of the front panel.
- Outlet port of circular section, nominal diameter 160 mm.
- Washable G3 filter, easily accessible for maintenance purposes.
- Factory-prepared for wall wiring.
- Diagnostics and filter status Leds.
- HCS models are equipped with a relative humidity sensor (four threshold values: 60%, 70%, 80%, 90%, can be set at installation), which automatically start the extraction mode at max speed when indoor relative humidity exceeds the pre-set limit.
- Possibility of operation in automatic mode, enabled by installing optional temperature and relative
- Humidity sensors.
- Protection rating: IPX4.
- Insulation class: II □.







VORT HRW 20 MONO RANGE

Decentralized heat recovery units

KEY FEATURES

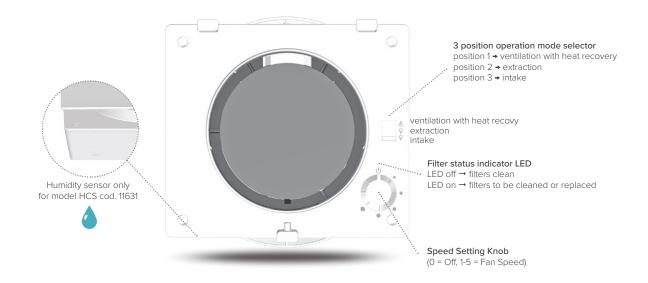
- Elegant aesthetics, perfectly fitting in the residential.
- Small indoor dimensions (240 x 224 x 95 mm version equipped with on-board commands, 240 x 224 x 64 mm version controlled through wired control box).
- Five airflows comprehended in the range between 10 m³/h and 41 m³/h, to allow the best compromise among performances, consumptions and noise emissions.
- Very low consumptions (≤ 2 W when running at Min speed,
 ≤ 5 W when at Max speed), compatible with continuous operation.
- Low noise levels (16 dB(A) at Min speed according to DIN 52210-6), compatible. with use in studies, bedrooms, living rooms, etc.
- High values of heat transfer efficiency (90% at minimum flow rate according to EN 308), to grant the comfort of users.
- Easy to install, set and use.
- No need to install systems for removal of condensate.
- Wired control box integrating the power supply (no external device needed), allowing switching on/off and selection of operating mode.
 Up to 4 products can be wired simultaneously to 1 controller.
- Complying with the requirements of Regulation N° 1253/2016/UE set out by the EUP/ErP Directive, effective starting from 01.01.2018.
- Operation permissible across a wide range of outdoor temperatures (-20°/ 50° C).



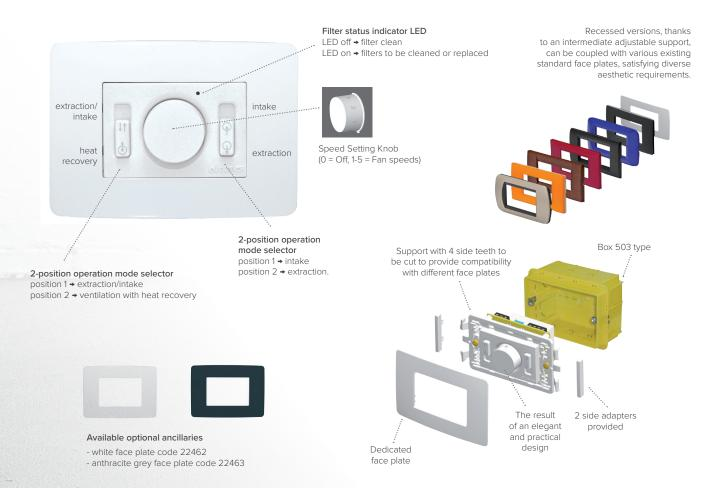




CONTROL PANEL VORT HRW 20 MONO AND VORT HRW 20 MONO HCS



REMOTE CONTROL VORT HRW 20 MONO RC





VORT HRW 20 MONO RANGE

Decentralized heat recovery units

TECHNICAL DATA —											
			W min/max	Α	MAX AIRFLOW		MAX PRESSURE		I n dD(A)*	°C	
MODELS	CODE	V ~ 50 Hz		min/max	m³/h min/max	l/s min/max	mmH ₂ 0 min/max	Pa min/max	Lp dB(A)* 3 m	max	Kg
VO\RT HRW 20 MONO	11634										2.55
VORT HRW 20 MONO RC	11635	230	1.0 5.0	0.015 0.05	10.0 41.0	2.77 11.3	0.635 4.10	6.22 40.60	<16.0 23.6	30	2.25
VORT HRW 20 MONO HCS	11631										2.60
SOUNDS LEVELS —											
Standard sound pressure difference Dn,e,w*								32 dB			
Standard sound pressure difference Dn,e,w* with wind shield MWS								35 dB			
Standard sound pressure difference Dn,e,w* with wind shield MWS-A								36 dB			
Standard sound pressure difference Dn,e,w* with window kit WA and WSG-W								48 dB			

^{*} Rating according to EN ISO 10140-2-2010

NERGY DATA Code	Unit of measurement	VORT HRW 20 MONO HCS 11631	VORT HRW 20 MONO 11634	VORT HRW 20 MONO RC 11635
Supplier's name or trade mark	-	Vortice	Vortice	Vortice
Specific Energy Consumption class SEC in average climate zone	-	A*	A*	A*
Specific Energy Consumption class SEC average		- 39.8	- 39.8	- 39.8
Specific Energy Consumption class SEC cold	kWh/m² year	- 83.3	- 83.3	- 83.3
Specific Energy Consumption class SEC warm		- 14.9	- 14.9	- 14.9
Declared typology	-	URVU*	URVU*	URVU*
Type of drive	-	VSD**	VSD**	VSD**
Type of heat recovery system HRS	-	regenerative	regenerative	regenerative
Thermal efficiency of heat recovery at reference air flow	%	90	90	90
Maximum flow rate [m3/s]	m³/h	31	31	31
Electric power input of the fan drive, including any motor control equipment, at maximum flow rate	W	5.1	5.1	5.1
Sound power level LWA	LWA [dB(A)]	44	44	44
Reference flow rate	m³/s	0.006	0.006	0.006
Reference pressure difference	Pa	10	10	10
SPI***	W/(m³/h)	0.166	0.166	0.166
Control factor CTRL	-	1	1	1
Control typology	-	manual	manual	manual
Maximum internal leakage rates	%	NA*	NA*	NA*
Maximum external leakage rates	%	NA*	NA*	NA*
Mixing rate	-	NA*	NA*	NA*
Position and description of visual filter warning	-	NA*	NA*	NA*
Airflow sensitivity to pressure variations at + 20Pa and – 20 Pa	-	0.48	0.48	0.48
Indoor/outdoor air tightness	m³/h	NA*	NA*	NA*
Annual electricity consumption (AEC)	kWh electricity/year	229	229	229
AHS average Annual heating saved		4550	4550	4550
AHS cold Annual heating saved	kWh primary energy/year	8901	8901	8901
AHS warm Annual heating saved		2057	2057	2057

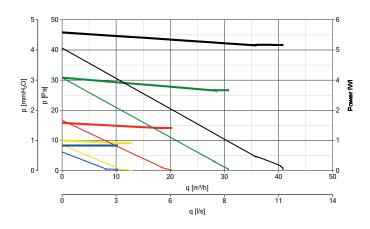
^{*}URVU: Unidirectional Residential Ventilation Unit

^{**}VSD: Variable Speed Drive ***SPI: Specific Power Input NA: data not applicable



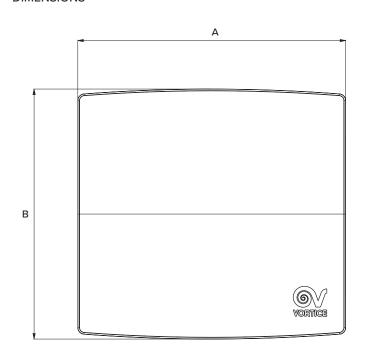
PERFORMANCE CURVES -

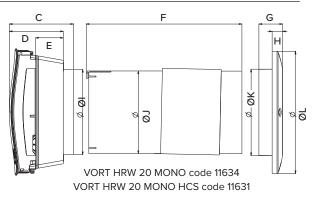
VORT HRW 20 MONO cod. 11634 - 11635 - 11631

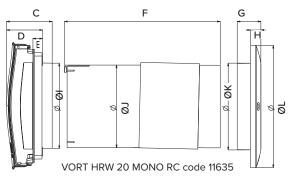




DIMENSIONS







MODELS	CODE	A	В	_ c	D	E	F	G	Н	Ø١	Ø٦	Ø K	Ø L
VORT HRW 20 MONO	11634			113	95	49							
VORT HRW 20 MONO RC	11635	240	224	80	64	17	275	42	18	151	146	153	216
VORT HRW 20 MONO HCS	11631			113	95	49							

Dimensions (mm)



VORT HRW 20 MONO D



Decentralized heat recovery units

Decentralized ventilation system with heat recovery, high efficiency, suitable for recessed installation (nominal hole diameters 160 mm) in outside walls of thickness between 285 mm and 700 mm. Quiet, efficient, energy saving and antiallergic (thanks to built-in filers preventing the release of pollutants and allergens into the surrounding air), easy to install and maintain, the VORT HRW 20 MONO D (code 11671), represents the ideal alternative to traditional dual flow centralized ventilation systems.

- Recessed wall-mount installation with housing made of expanded polypropylene (PPE).
- Internal panel made of self-extinguishing plastic polymer (ABS V0), coated with heat-insulating material to avoid condensation and designed without frontal vents so as to blend effortlessly into the interior decor (peripheral intake and outlet vents). Provision made for chased wiring.
- External grille made of plastic resin, complete with fly screen.
- Fan unit with EC motor, guaranteeing ultra low energy usage, powered at low voltage and with shaft mounted on ball bearings to ensure virtually "maintenance free" operation. 5 fan speeds, favouring selection of the best balance between volume of air handled, power consumption and noise level.
- High efficiency storage heat exchanger, made of ceramic honeycomb material designed to maximize the heat exchange surface.

- G3 filter, mounted in separate frame to facilitate user serviceability, washable and easily accessible for cleaning and maintenance.
- Mesh prefilter housed adjacent to the external grille.
- Wired remote control unit supplied as standard accessory (code 21145), wall-mounted and compatible with DIN standard circular back box, diameter 60 mm. Complete with circuit board designed for use in combination with three alternative power adapters (optional), in versions for recessed mounting or panel installation (DIN rail) and designed to serve a maximum of 4 or 6 products, the control unit includes 2 Leds (indicating the operational status of the product and warning when the filter is clogged) and is factory prepared for use in combination with IR remote control.
- Protection rating: IPX4.
- Insulation class: II .







VORT HRW 20 MONO D

Decentralized heat recovery units

KEY FEATURES

- Ultra low power consumption, perfectly compatible with operation 24/7.
- High heat exchange efficiency (up to 89%), certified by independent body, guaranteeing comfort and minimal waste of energy.
- Extremely low noise levels, compatible with installation in livingrooms (lounge, study, bedroom), and use during the night.
- Offering compact dimensions, plus ease of installation and set-up, these VORT HRW 20 MONO D units are ideal both for new buildings and for renovation projects.
- Wide range of alternative operating modes allowing selection of the best balance between performance, power consumption and noise levels.
- Simple and intuitive to use.
- Ventilation duct with damper mechanism, to prevent the risk of contaminants entering from outside and maximize heat insulation in the event that the room will not be occupied for extended periods.
- Facility of operation in conjunction with an extractor fan, to ensure continuous and correct ventilation of the dwelling.
- Option of operation in automatic mode, enabled by installing temperature and relative humidity sensors (optional).
- Possibility of installation on outside walls of thickness between 285 mm and 700 mm (with optional accessory).
- Operation permissible across a wide range of outdoor temperatures (-20°/ 50° C).







TECHNICAL DATA ———

VORT HRW 20 MONO D code 11671

Speed	1	2	3	4	BOOST
Supply/extract airflow at different speed leves m³/h	9	14	25	33	42
Sound pressure breakout LPA dB(A)*	24,5	26,9	32,8	38,9	44,5
Fan power W	1.0	1,3	1,8	3,8	5,5
Heat recovery efficciency			up to 89%		
Supply voltage V		input	230 V - 50/60 Hz /outpu	t 12 V	
Nominal current A	0,015	0,017	0,023	0,038	0,05
Weight Kg			2,55		

Temperature Max C° -20° / 50° C

SOUNDS LEVELS —

Standard sound pressure difference Dn,e,w*	32 dB
Standard sound pressure difference Dn,e,w* with wind shield MWS	35 dB
Standard sound pressure difference Dn,e,w* with wind shield MWS-A	36 dB
Standard sound pressure difference Dn,e,w* with window kit WA and WSG-W	48 dB

^{*} Rating according to EN ISO 10140-2-2010

ENERGY DATA ----

		VOKT TIKW 20 MONO D			
Code	Unit of measurement	11671			
Supplier's name or trade mark	-	Vortice			
Specific Energy Consumption class SEC in average climate zone	-	A*			
Specific Energy Consumption class SEC average		- 40.1			
Specific Energy Consumption class SEC cold	kWh/m² year	- 83.4			
Specific Energy Consumption class SEC warm		-15,3			
Declared typology	-	URVU*			
Type of drive	-	VSD**			
Type of heat recovery system HRS	-	regenerative			
Thermal efficiency of heat recovery at reference air flow	%	89			
Maximum flow rate [m³/s]	m³/h	35			
Electric power input of the fan drive, including any motor control equipment, at maximum flow rate	W	5.5			
Sound power level LWA	LWA [dB(A)]	46			
Reference flow rate	m³/s	25			
Reference pressure difference	Pa	10			
SPI***	W/(m³/h)	0.148			
Control factor CTRL	-	1			
Control typology	-	manual			
Maximum internal leakage rates	%	NA*			
Maximum external leakage rates	%	NA*			
Mixing rate	-	NA*			
Position and description of visual filter warning	-	NA*			
Airflow sensitivity to pressure variations at + 20Pa and – 20 Pa	-	0.48			
Indoor/outdoor air tightness	m³/h	NA*			
Annual electricity consumption (AEC)	kWh electricity/year	204			
AHS average Annual heating saved		4515			
AHS cold Annual heating saved	kWh primary energy/year	8833			
AHS warm Annual heating saved	chergy/year	2042			

^{*}URVU: Unidirectional Residential Ventilation Unit

VORT HRW 20 MONO D

^{*} Rating according to UNI EN ISO 3741: 2010

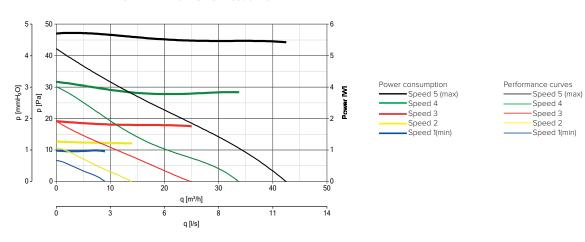
^{**}VSD: Variable Speed Drive

VORT HRW 20 MONO D NEW

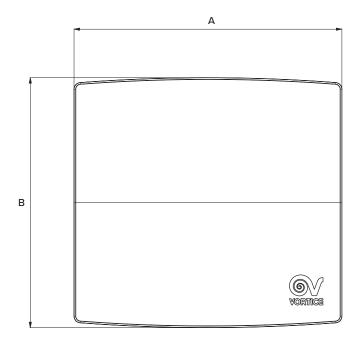
Decentralized heat recovery units

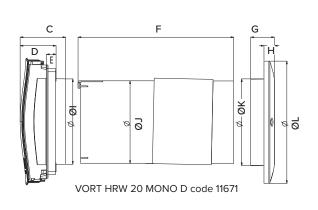
PERFORMANCE CURVES

VORT HRW 20 MONO D code 11671



DIMENSIONS






MODELS	CODE	Α	В	С	D	E	F	G	Н_	Ø١	ØΊ	ØΚ	ØL	
VORT HRW 20 MONO D	11671	240	224	80	64	17	275	42	18	151	146	153	216	

Dimensions (mm)



CONTROL PANEL VORT VORT HRW MONO D

HRW RCD D - code 21145 Remote control



ACCESSORIES ON REQUEST FOR ALL MODELS



C TEMP - code 12992

Temperature sensor not for code 11631



C HCS - code 12994

Humidity sensor not for code 11631



HRW PVC Tube - code 22599

PCV tube Ø 160 mm Lenght from 400 to 700 mm



M5 filter - code 22699

Filter



Kit filter - code 22466

Filter



RGR - code 21190

Flexible grille no external scaffoldin



MWS-A - code 21219

Wind shield in stainless steel with sound insulation



MWS - code 21148

Wind shield in stainless steel



WA - code 21191

Adapter circular/rectangular for window grille mounting



WSG-W - code 21193

Recantular grille for WA kit white finish



WSG-INOX - code 21192

Recantular grille for WA kit stainless steel

ACCESSORIES ON REQUEST FOR VORT HRW MONO RC code 11635



HRW RC - code 12993

Remote unit control



Built-in box - code 22732

Built-in box for code 12993



Box 503 - code 22461

Flush mounting box 503

ACCESSORIES ON REQUEST FOR VORT HRW MONO D code 11671



PS24W - code 21187

Power supply for wall mounting - up to 4 units



PS36W - code 21188

Power supply for wall mounting - up to 6 units



PS36WDIN - code 21189

Power supply for electrical panel (DIN bar) - up to 6 units



C SMOKE - code 12993

Smoke sensor

Vortice Elettrosociali S.p.A Strada Cerca, 2 Frazione di Zoate 20067 Tribiano (Milano) Tel. (+39) 02 906991 Fax (+39) 02 90699625 Italia www.vortice.com Vortice Limited Beeches House-Eastern Avenue Burton on Trent DE13 OBB Tel. (+44) 1283-49.29.49 Fax (+44) 1283-54.41.21 United Kingdom www.vortice.ltd.uk Vortice Ventilation System (ChangZhou) Co.LTD No. 388 West Huanghe Road Building 19, ChangXhou Post Code: 213000 China

Tel. (+86) 0519 88990150 Fax (+86) 0519 88990151 www.vortice-china.com Vortice Latam S.A.
3er Piso, Oficina 9-B
Edificio Meridiano
Guachipelín, Escazú
San José, Costa Rica
PO Box 10-1251
Tel. (+506) 2201.6219
Fax (+506) 2201.6239
www.vortice-latam.com

